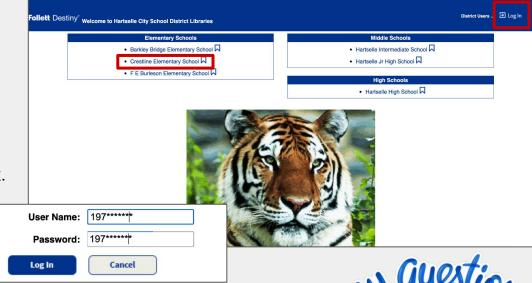


Reading Login Instructions

Students, you can read books on any device with internet access. Just follow these instructions for three ways to read this summer.

- 1. Go to https://hartselle.follettdestiny.com.
- 2. Click on "Crestline Elementary School".
- 3. Search "ebook" in the search box and click "open" to read or listen to the ebooks and interactive books.
- 4. You can also explore our other district libraries by clicking on the name of the school and typing "ebook" in the search box.
- 6. Enter your 10-digit student ID number as both your username and password.






Go to www.getepic.com/students

Enter class code: mge9566

Select your name or create a profile. Find a great book, and begin reading!

Check out this link for PDFs of popular books: http://bit.ly/cespopularbooks

Email Mrs. Smith at laura.smith@hartselletigers.org.



Reading Parent Resources


- Go to <u>classroom.google.com</u> and click Sign In.
 Use your child's Hartselle student account information to sign into Google Classroom.
- 2. If you haven't already done so, click the + (plus symbol) in the top right corner of the screen and select "Join class". Enter the code below for your child's grade:

*CES Kindergarten Class Code 43qfmyn

*CES 1st grade Class Code fkqlhp5

*CES 2nd grade Class Code rjtfluh

*CES 3rd grade Class Code skxzn4g After joining the Google Classroom, click on the "Classwork" tab. Use the material and information in the Reading Parent Resources topic to help your child stay on track this summer!



Email Mrs. Bennich at christy.bennich@hartselletigers.org.